

Sauter GmbH

Ziegelei 1 D-72336 Balingen

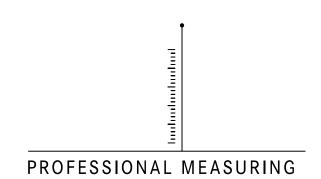
D-72336 Balingen Fax: E-Mail: info@kern-sohn.com Inter

Tel.: +49-[0]7433- 9933-0 Fax: +49-[0]7433-9933-149 Internet: www.sauter.eu

Instruction Manual / Data sheet







CP P1-BA-e-1810



SAUTER CP P1

V. 1.0 12/2018

Instruction Manual / Data sheet

Summarize:

1	Short description	3
2	Available models	3
3	Introduction	3
4	Warning notes	3
5	Warranty	4
6	Detailed specifications	4
7	Wiring	4
8	Dimensions in mm	5
9	Certificate of Compliance	5

1 Short description

- Aluminum-alloy IP65 (acc. to EN 60529) single point load cell.
- Colorless anodized
- Suitable for pricing scales, bench scales, etc.
- Maximum platform size: 250 x 350 mm
- Accuracy OIML R60 C3
- Option on request accuracy C4 / C5
- OIML certificated
- RoHS conform

2 Available models

Capacity	Model
3kg	CP 3-3P1
5kg	CP 5-3P1
6kg	CP 6-3P1
8kg	CP 8-3P1
10kg	CP 10-3P1
15kg	CP 15-3P1
20kg	CP 20-3P1
30kg	CP 30-3P1
35kg	CP 35-3P1
40kg	CP 40-3P1
50kg	CP 50-3P1

3 Introduction

Please pay attention to the notes of the operating manual: read these operating manual carefully before commissioning, even if you already have experience with SAUTER measuring cells.

After receiving the measuring cell, it should be checked in advance whether no transport damage has occurred, whether the outer packaging or other parts or even the article itself has been damaged. If any damage is evident, please inform SAUTER GmbH immediately.

4 Warning notes

Observe the national accident prevention regulations.

Not correct executed use of the measuring cell can lead to serious injuries, death, material damage and personal injuries. Use only by trained and experienced people. Never load more than the max. capacity to a measuring cell. Overloaded measuring cells no longer have the required accuracy. Overloaded or deformed measuring cells are no longer allowed to use and must be changed quickly.

Never step under suspended loads.

Always fasten overload- or break security to your construction.

Pay attention to the allowed static and dynamic loads of the used equipment.

Let the measuring cells calibrate at regular intervals.

Only load the measuring cell in its specified load direction. Avoid lateral forces.

Control the measuring cells to deformations and cracks.

CP P1-BA-e-1810 3

Measuring cells with 4-Conductor cable will change their characteristic value when shortened or extended the cable length.

5 Warranty

The warranty expires at:

- Disregard of the specifications of the operating manual
- Modification or opening the measuring cell
- Overload
- Mechanical damages
- Damage caused by liquids or media
- Natural loss
- Not correct installation

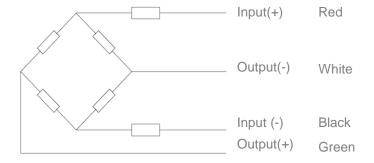
6 Detailed specifications

Output sensitivity (= FS)	mV/V	2.0 ± 0.2	
Maximum capacity (Emax)	kg	3, 5, 6, 8, 10, 15, 20, 30, 35, 40, 50	
Max.number of load cell	nLC	3, 3, 0, 6, 10, 13, 20, 30, 33, 40, 30	
intervals	0	3000	
Ratio of min. LC verification	Y = Emax	10000	
interval	/ vmin	10000	
Combined Error	%FS	≤± 0.0230	
Minimum dead load	Of Emax	0%	
Safe overload	of Emax	150 %	
Ultimate overload	of Emax	300 %	
Zero balance	of FS	< ± 2.0 %	
Excitation, recommended	V	5 ~ 12	
voltage		5~12	
Excitation maximum	V	18	
Input resistance	Ω	409 ± 6	
Output resistance	Ω	350 ± 3	
Insulation resistance	ΜΩ	≥5000 (at 50VDC)	
Compensated temperature	°C	-10+40	
Operating temperature	°C	-35+65	
Storage temperature	°C	-40+70	
Recommended torque on	Nm	< 30kg: 6 >30kg: 10	
fixation bolts		> 30kg: 10	

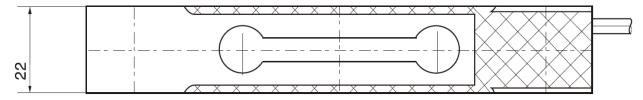
7 Wiring

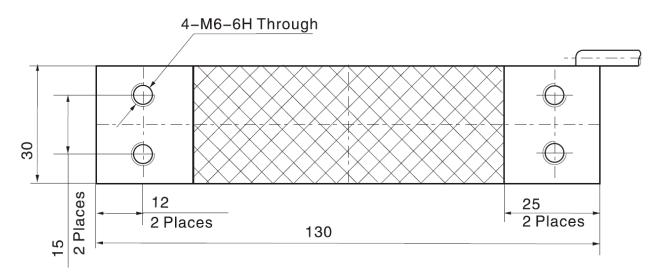
Shielded, 4 conductor cable. Shield not connected to element. Cable diameter: Ø3.8mm. Standard cable length: 0.40m Cable jacket in PVC.

4-wire diagram



8 Dimensions in mm





9 Certificate of Compliance

The Certificate of Compliance can be downloaded from the website www.sauter.eu

CP P1-BA-e-1810 5